

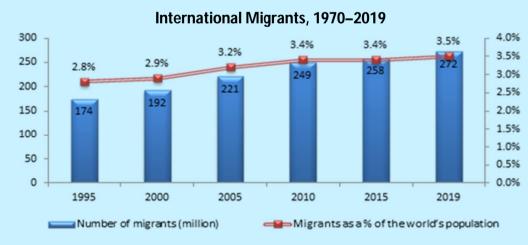


India is the top remittance receiver and largest country of origin of international migrants: World Migration Report 2020

According to World Migration Report 2020, International Organisation for Migration (IOM), UN Migration, there have been incremental changes in migration in recent years, such as in the overall scale of migration and displacement, although these changes could not be described as "seismic". Rather, it would appear that there has been a deepening of existing patterns of migration as opportunities brought about by economic growth and reform, trade liberalization and long-term stability have been further realized.

Highlights: Data and information on migration and migrants

- 1. The number of international migrants globally in 2019: 272 million (3.5% of the world's population)
 - 52 per cent of international migrants were male; 48 per cent were female.
 - 74 per cent of all international migrants were of working age (20–64 years).

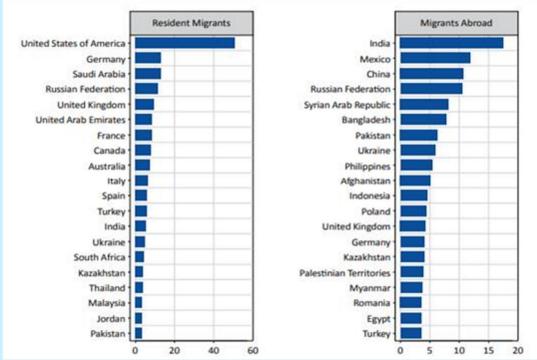


Source: PHD Research Bureau, PHDCCI compiled from IOM

2. India continued to be the largest country of origin of international migrants

- India had the largest number of migrants living abroad (17.5 million), followed by Mexico and China (11.8 million and 10.7 million respectively).
- The top destination country remained the United States (50.7 million international migrants).

Top 20 destinations (left) and origins (right) of international migrants in 2019 (millions)



Source: PHD Research Bureau, PHDCCI compiled from IOM

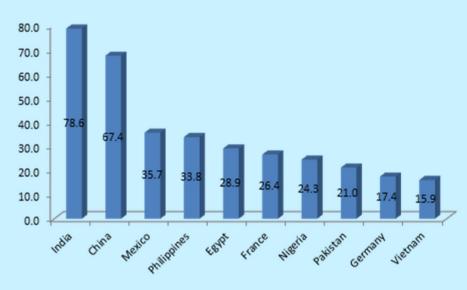
3. The number of migrant workers declined slightly in high income countries while increasing elsewhere

- Between 2013 and 2017, high-income countries experienced a slight drop in migrant workers (from 112.3 million to 111.2 million). Upper middle-income countries observed the biggest increase (from 17.5 million to 30.5 million).
- Globally, male migrant workers outnumbered female migrant workers by 28 million in 2017. There were 96 million male migrant workers(58%) and 68 million female migrant workers(42%).

4. International remittances increased to USD 689 billion in 2018

- The top 3 remittance recipients were India (USD 78.6 billion), China (USD 67.4 billion) and Mexico (USD 35.7 billion).
- The United States remained the top remittance-sending country (USD 68.0 billion) followed by the United Arab Emirates (USD 44.4 billion) and Saudi Arabia (USD 36.1 billion).





Source: PHD Research Bureau, PHDCCI compiled from IOM

5. The global refugee population was 25.9 million in 2018

- 20.4 million refugees were under the mandate of the United Nations High Commissioner for Refugees (UNHCR) and 5.5 million were refugees under the mandate of the United Nations Relief and Works Agency for Palestine Refugees (UNRWA) in the Near East.
- 52 per cent of the global refugee population was under 18 years of age.

6. The number of internally displaced persons due to violence and conflict reached 41.3 million

- This was the highest number on record since the Internal Displacement Monitoring Centre began monitoring in 1998.
- The Syrian Arab Republic had the highest number of people displaced (6.1 million)

followed by Colombia (5.8 million) and the Democratic Republic of the Congo (3.1 million).

7. The number of stateless persons globally in 2018 was 3.9 million

• Bangladesh had the largest number of stateless persons (around 906,000). It was followed by Côte d'Ivoire (692,000) and Myanmar (620,000).

8. Migration patterns vary from region to region

- While most international migrants born in Africa, Asia and Europe reside within their regions of birth, the majority of migrants from Latin America and the Caribbean and Northern America reside outside their regions of birth. In Oceania, the number of intraregional migrants and those residing outside the region remained about the same in 2019.
- More than half of all international migrants (141 million) lived in Europe and Northern America.

9. <u>Migration has been a key determinant of population change in several countries</u>

- Intraregional migration has been an important contributor to population change in some African countries such as Equatorial Guinea.
- Labour migration has contributed to significant population changes especially in Gulf Cooperation Council (GCC) States. With the exceptions of Oman and Saudi Arabia, migrants made up the majority of the populations in GCC countries.

10. <u>Displacement remained a major feature in some regions</u>

- The Syrian Arab Republic and Turkey were the origin and host of the largest number of refugees globally, 6.7 million and 3.7 million, respectively. Canada became the largest refugee resettlement country, resettling more refugees than the United States in 2018.
- The Philippines had the largest number of new disaster displacements in 2018 (3.8 million).
- Around 4 million Venezuelans had left their country by mid-2019. The Bolivarian Republic of Venezuela was the largest source country of asylum seekers in 2018 (over 340,000).

11. Migration research and analysis output remained high

• There was a continued increase in the number of migration-related academic publications, with the largest ever academic output produced during the last two years.

- There was significant output from international organizations on a wide range of migration issues.
- Academic output on migration is dominated with perspectives from destination countries, especially in relation to Europe. A geographic comparison of the primary affiliations of authors in selected journals shows that most are from institutions in developed countries

Key facts and figures from the World Migration Reports, 2000 and 2020

	2000 Report	2020 Report
Estimated number of international migrants	150 million	272 million
Estimated proportion of world population who are migrants	2.8%	3.5%
Estimated proportion of female international migrants	47.5%	47.9%
Estimated proportion of international migrants who are children	16.0%	13.9%
Region with the highest proportion of international migrants	Oceania	Oceania
Country with the highest proportion of international migrants	United Arab Emirates	United Arab Emirates
Number of migrant workers	-	164 million
Global international remittances (USD)	126 billion	689 billion
Number of refugees	14 million	25.9 million
Number of internally displaced persons	21 million	41.3 million
Number of stateless persons	-	3.9 million

Source: PHD Research Bureau, PHDCCI compiled from IOM

Notes: The dates of the data estimates in the table may be different to the report publishing date (refer to the reports for more detail on dates of estimates); refer to chapter 3 of this report for regional breakdowns

Highlights: Complex and emerging migration issues

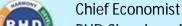
Migrants have made significant sociocultural, civic-political and economic contributions in

- origin and destination countries and communities, including by being important agents of change in a range of sectors.
- Immigrants tend to have higher entrepreneurial activity compared to natives. In countries such as the United States, migrants have disproportionately contributed to innovation.
- Migrants' inclusion in the receiving society relates to diverse societal/policy areas that are closely interdependent. Inclusion outcomes in one policy area – such as language, education, labour market inclusion, family reunification, political participation and naturalization – will likely impact others.
- There is a dynamic and complex relationship between migration and health that extends
 well beyond crisis events. Migration can lead to greater exposure to health risks but it can
 also be linked to improved health, especially for those seeking safety from harm.
- While the majority of children who migrate do so through safe migration processes as part
 of family units, many other child migrants lack effective protection from harm and face
 human rights violations at all stages of their journeys.
- The most recent global estimate for the total number of child migrants is approximately 31 million. There are approximately 13 million child refugees, 936,000 asylum-seeking children, and 17 million children who have been forcibly displaced inside their own countries.
- There is increasing evidence that the magnitude and frequency of extreme weather events are rising, and this is expected to increasingly affect migration and other forms of movement. While human mobility resulting from environmental and climate change is often framed along protection and security lines, understanding mobility as adaptation allows for migrants' agency to be part of the response equation.
- Migration status can significantly impact on migrants' ability to deal with crisis. Flexible
 immigration and visa policies help make it possible for migrants to keep themselves safe as
 well as recover from the impact of a crisis. Return is one, but not necessarily the primary,
 response option.
- The last two years have seen substantial change in the global governance of migration, principally in the formation of the United Nations Network on Migration and the two global compacts on refugees and migration. Although they are not legally binding, the two global compacts represent a near-universal consensus on the issues requiring sustained international cooperation and commitment.

Please contact for any query related to this mail to Ms. Kritika Bhasin, Research Officer at kritika.bhasin@phdcci.in with a cc to Dr. S P Sharma, Chief Economist at spsharma@phdcci.in and Ms Megha Kaul, Economist at megha@phdcci.in, PHD Chamber of Commerce & Industry.



Dr S P Sharma



PHD Chamber of Commerce and Industry

PHD House, 4/2 Siri Institutional Area

August Kranti Marg, New Delhi-110016, India

Tel: +91 49545454

Fax: +91 11 26855450

Email: spsharma@phdcci.in Website: www.phdcci.in

Follow us on















PHD House, 4/2 Siri Institutional Area, August Kranti Marg, New Delhi - 110 016 (India) • Tel.: +91-11-2686 3801-04, 49545454, 49545400 Fax: +91-11-2685 5450, 49545451 • E-mail: phdcci@phdcci.in • Website: www.phdcci.in. CIN: U74899DL1951GAP001947











COPYRIGHT: All rights reserved. No part of this publication/Release may be reproduced, distributed, or transmitted in any form or by any means, without the prior written permission of the publisher. For permission requests, write to the publisher.

DISCLAIMER: This message and its attachments contain confidential information. If you are not the intended recipient, you are strictly prohibited to disclose, copy, distribute or take any action in reliance on the contents of this information .E-mail transmission cannot be guaranteed to be secure or error-free, as information could be intercepted, corrupted, lost, destroyed, arrive late or incomplete, or contain viruses. The sender therefore does not accept liability for any errors or omissions in the contents of this message, which arise as a result of e-mail transmission. If verification is required please request a hard-copy version.